

# EBA 4815

POWERFUL GUILLOTINE WITH ELECTRO-MECHANICAL BLADE DRIVE, MANUAL SPINDLE CLAMP AND EASY-CUT

Cutting length	475 mm
Cutting height	80 mm
Narrow cut	30 mm
Table depth	458 mm



POWERFUL GUILLOTINE WITH ELECTRO-MECHANICAL BLADE DRIVE, AUTOMATIC CLAMP AND EASY-CUT

Cutting length	475 mm
Cutting height	80 mm
Narrow cut	30 mm
Table depth	458 mm







# **Features**

This small-format cutter cannot fail to impress with it's optimal price/performance ratio, accuracy and reliability. It gives you all you need and more to handle any cutting task.



### TRANSPARENT SAFETY GUARD

A cut can only be executed, if the hinged, electronically secured safety guard on the front table is closed.




#### HAND CRANK

Convenient setting of the backgauge is achieved via a hand crank in combination with the digital measurement readout on the machine table. The precision backgauge spindle quarantees exact cuts.



### SPINDLE CLAMP WITH HAND WHEEL

The variable clamp pressure is applied via the hand wheel to both ends of the clamp for firm pressure across the entire cutting line.



### **OPTICAL CUTTING LINE**

The optical cutting line indicator with bright and durable LEDs guarantees easy alignment of cutting marks for precise cuts.



### **EASY-CUT ACTIVATING BARS**

A cut can be executed conveniently by means of the patented EASY-CUT blade activating bars, which guarantee safe, two-hand operation.



## **BACKGAUGE**

Precision aluminium backgauge allows exact paper positioning for a perfect cut every time.



## DIGITAL MEASUREMENT READOUT

Easy-to-read digital display on the front table switches between mm and inches at the touch of a button.



## **BLADE DEPTH ADJUSTMENT**

Convenient and swift readjustment of the blade depth is made using an adjusting screw at the side of the machine.



### PRACTICAL TOOL HOLDER

The cleverly designed tool holder on the rear table accommodates all the required tools for replacing blades and other routine maintenance.



## SAFE BLADE CHANGE

Safe and convenient blade change without removing covers. Blade changing device covers cutting edge of blade to protect the operator.



EBA IS THE GLOBAL LEADER
IN GUILLOTINES FOR
SMALL-FORMAT APPLICATIONS



# **EBA 4855**

PROFESSIONAL GUILLOTINE WITH EASY-CUT, AUTOMATIC CLAMP, PROGRAMMABLE POWER BACKGAUGE WITH TOUCH PAD AND SAFETY GUARDS (FRONT AND REAR). 475 MM CUTTING LENGTH

Cutting length	475 mm
Cutting height	80 mm
Narrow cut	35 mm
Table depth	450 mm



PROFESSIONAL GUILLOTINE WITH EASY-CUT, AUTOMATIC CLAMP, PROGRAMMABLE POWER BACKGAUGE WITH TOUCH PAD AND SAFETY GUARDS (FRONT AND REAR). 520 MM CUTTING LENGTH

Cutting length	520 mm
Cutting height	80 mm
Narrow cut	35 mm
Table depth	520 mm

# EBA 6655

PROFESSIONAL GUILLOTINE WITH EASY-CUT, AUTOMATIC CLAMP, PROGRAMMABLE POWER BACKGAUGE WITH TOUCH PAD AND SAFETY GUARDS (FRONT AND REAR). 650 MM CUTTING LENGTH

Cutting length	650 mm
Cutting height	80 mm
Narrow cut	25 mm
Table depth	610 mm









# **Features**

The professional electromechanical guillotine with electrically driven backgauge allows efficient and cost effective cutting. The programmable touch pad maximizes productivity.



### **EASY-TO-USE TOUCH PAD**

Extremely convenient: electronic, programmable control module for the power backgauge with multi-lingual touch pad. 99 programs with 99 steps in each program can be stored in memory.




# PATENTED EASY-CUT ACTIVATING BARS

Blade and clamp can be activated independently via the two-step blade activating bars with separate trigger points for blade and clamp.



### **BACKGAUGE**

Precision aluminium backgauge allows exact paper positioning for a perfect cut every time.



### **OPTICAL CUTTING LINE**


The optical cutting line indicator with bright and durable LEDs guarantees easy alignment of cutting marks for precise cuts.



### TRANSPARENT SAFETY GUARD

A cut can only be executed, if the hinged, electronically secured safety guard on the front table is clo









### **OPTIONAL SIDE TABLES**

A set of side tables provides additional storage space (available for all guillotines starting with model 4815 at an additional charge



### **BLADE DEPTH ADJUSTMENT**

Convenient and swift readjustment of the blade depth is made using an adjusting screw at the side of the machine.

### PRACTICAL TOOL HOLDER

The cleverly designed tool holder on the rear table accommodates all the required tools for replacing blades and other routine maintenance.



# **SAFE BLADE CHANGE**

Safe and convenient blade change without removing covers. Blade changing device covers cutting edge of blade to protect the operator.

### **ELECTRONIC HAND WHEEL**

Ideal for manual backgauge positioning, the electronic hand wheel has infinitely variable speed control from very slow to very fast.

15

WE GUARANTEE SPARE PARTS WILL REMAIN AVAILABLE FOR 15 YEARS AFTER PRODUCTION IS DISCONTINUED

JB Binding Ltd, Caherconreafy, Pallasgreen, Co Limerick
Contact: John Byrnes 087 6888600 | Office: 061 513500 | Email: john@jbbinding.ie